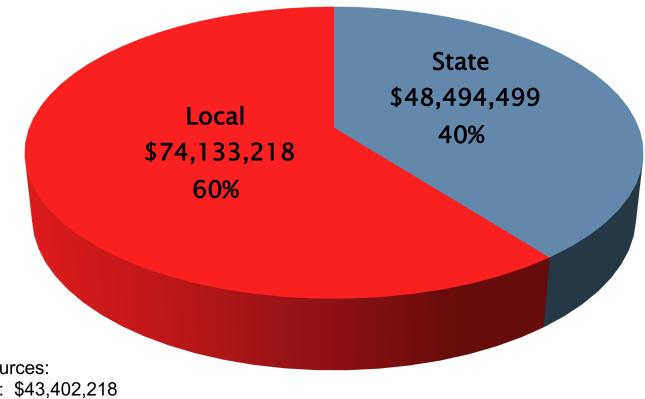


Oconee County Schools FY23 General Fund Budget

FY23 General Fund Revenue

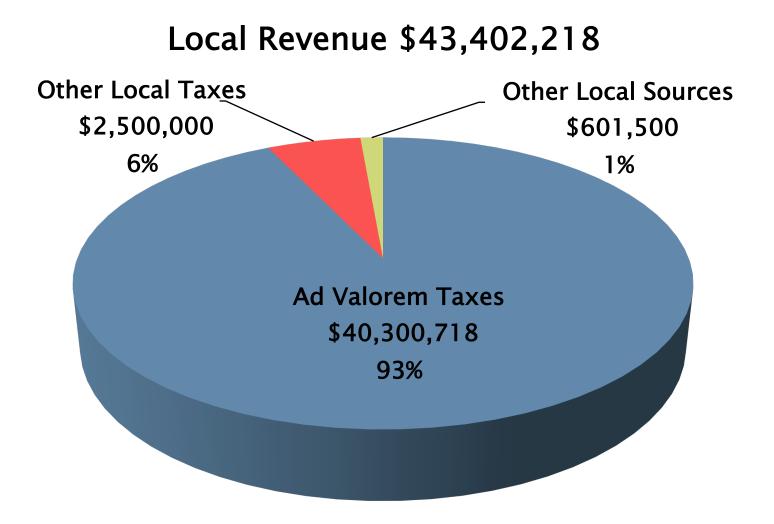
Available Funds \$122,627,717





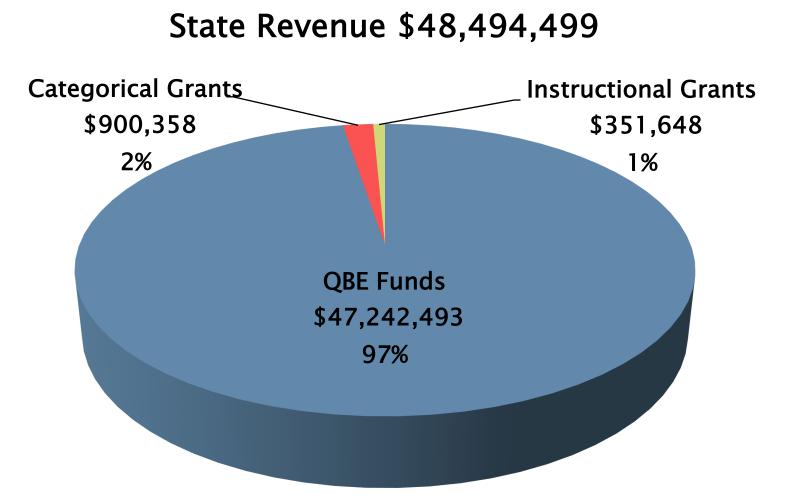
*Local Sources: Revenue: \$43,402,218 Beginning Fund Balance: \$30,731,000

FY23 General Fund Revenue





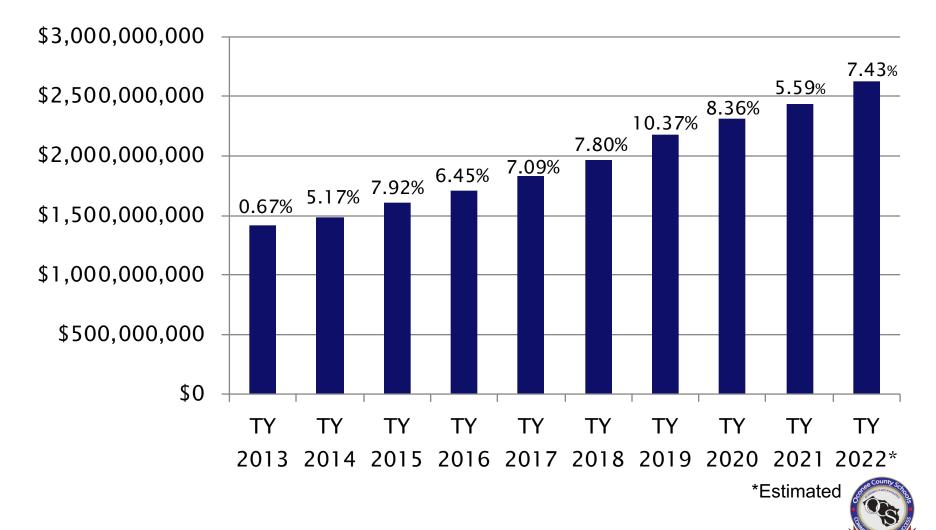
FY23 General Fund Revenue





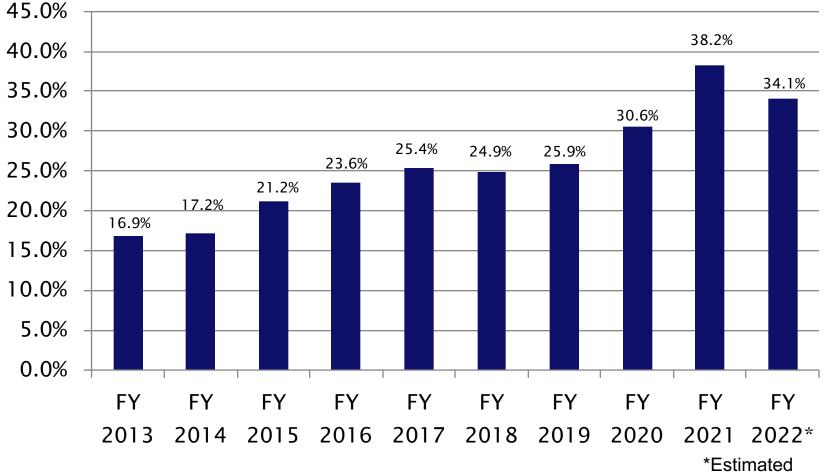
Net Tax Digest History

Net Tax Digest Value





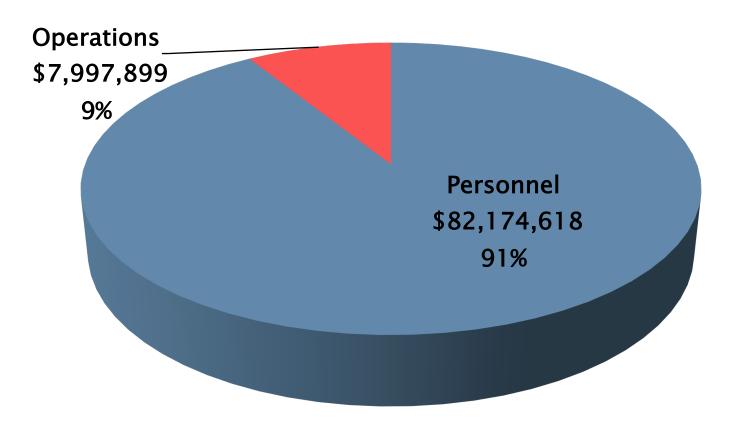
Percentage of Expenditures





FY23 General Fund Expenditures

Total Expenditures \$90,172,517





FY23 New Personnel

Total Cost \$1,567,000

Special Education

2 Teachers

Regular Education

13 Teachers

3 Paraprofessionals

Business Services

1 Payroll Specialist



FY23 Pay Raise

Total Cost \$2,290,000

Certified Employees	\$2,000
Classified Employees	3%



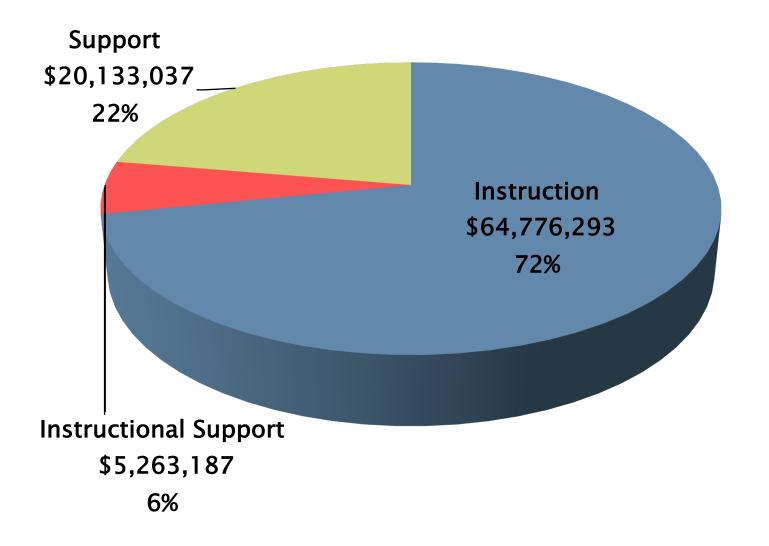
History of Pay Raises

FY 2013	FY 2014	FY 2015	FY 2016	FY 2017	FY 2018	FY 2019	FY 2020	FY 2021	FY 2022	FY 2023
								~ ·	~~ .	(Proposed)
Step Increase	Step Increase	Step Increase	Step Increase,	Step Increase,	Step Increase,	Step Increase	Step Increase,	Step Increase,	Step Increase,	Step Increase,
Chan fam all	Oten fen ell	Char fan all	<u>% Increase</u>	<u>% Increase</u>	<u>% Increase</u>	C/ C 11	State Increase,	One-time	Hourly Wage	State Increase,
Step for all	Step for all	Step for all	Ctor 6	Ctor 6	Ctore 6-1-11	Step for all	Hourly Wage	<u>Payment</u>	Increase, and	and % Increase
eligible	eligible	eligible	Step for all	Step for all	Step for all	eligible	Increase, and	CH C 11	One-time	Other Free 11
employees	employees	employees	eligible	eligible	eligible	employees	<u>% Increase</u>	Step for all	<u>Payment</u>	Step for all
			employees	employees	employees		Cton for all	eligible	Ct C 11	eligible
			20/ Turner 6-1	20/ 7	0.50/ Territor 6-		Step for all	employees	Step for all	employees
			2% Increase for	3% Increase for	2.5% Increase for		eligible	¢1.000	eligible	\$2,000 State
			all employees	all employees	all employees		employees	\$1,000 One-time	employees	\$2,000 State
							\$2,000 Gtata		¢1/1	salary increase for certified
							\$3,000 State	Payment	\$1/hour Increase	
							salary increase for certified	All Regular FT/PT	for Bus Drivers,	positions
									Custodians, and	3% Increase for
							positions	Employees	School Nutrition	
							\$1/hour Increase		Workers	classified
							+		\$1.250	employees
							for Bus Drivers, Custodians, and		\$1,250	
							School Nutrition		One-time	
							Workers		Payment	
							workers		All Regular FT/PT	
							2% Increase for			
							all other		Employees	
							classified		\$2,000	
									S2,000 One-time	
							employees		Payment	
									All Regular FT/PT	
									F1/P1	



FY23 General Fund Expenditures

Total Expenditures \$90,172,517





FY23 General Fund Expenditures Instruction and Instructional Support

- Instruction:
- Pupil Services:
- Improvement of Instruction:
- Educational Media:
- Instruction/Instructional Support:

- \$64,776,293 (71.8%)
- \$ 2,823,495 (3.1%)
- \$ 1,290,423 (1.4%)
- <u>\$ 1,149,269 (1.3%)</u>
- \$70,039,479 (77.6%)



FY22 vs FY23 Expenditures

 Growth Positions (19) 	\$1	,567,000
Salary Improvements (Certified):	\$1	,825,000
Salary Improvements (Classified):	\$	465,000
 Eligible Step Increases 	\$	800,000
 TRS Employer Rate 	\$	90,000
► \$20 Per Day Increase – Substitute Teachers	\$	84,500



FY23 General Fund Budget

- Current Millage Rate: 16.5 mills
 Proposed Millage Rate: 16.25 mills
- Beginning Fund Balance
- ► Revenues
- ► Expenditures
- Unencumbered Expenditures
- Ending Fund Balance

- \$30,731,000
- \$91,896,717
- \$ 90,172,517
- \$ 7,122,200
- \$25,333,000



Future Considerations

- Student Growth
- Capital Outlay
- Local Tax Digest
- State Funding
- Employer TRS Rates
- Employer Health Insurance Rates

