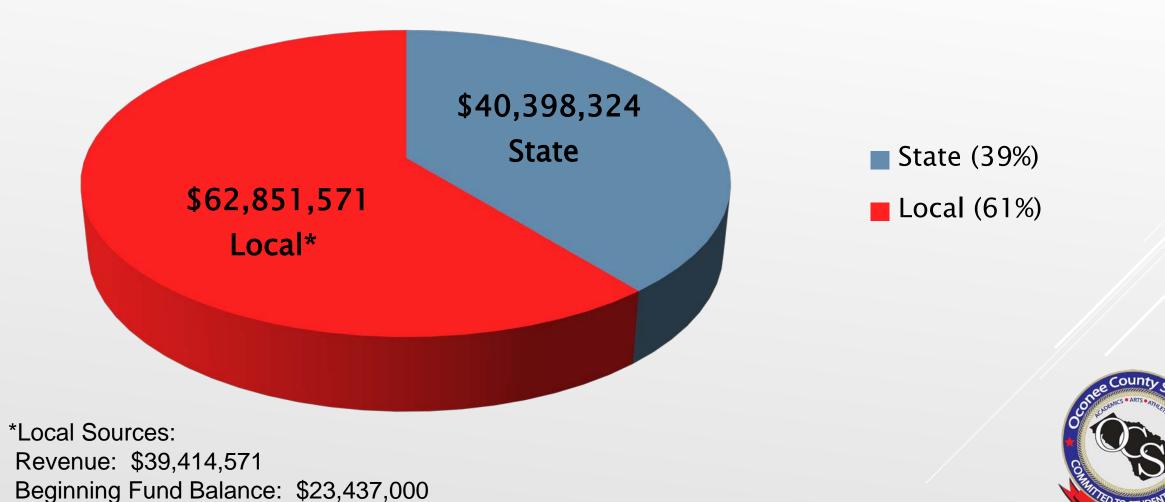
OCONEE COUNTY SCHOOLS

FY21 General Fund Budget



FY21 General Fund Revenue

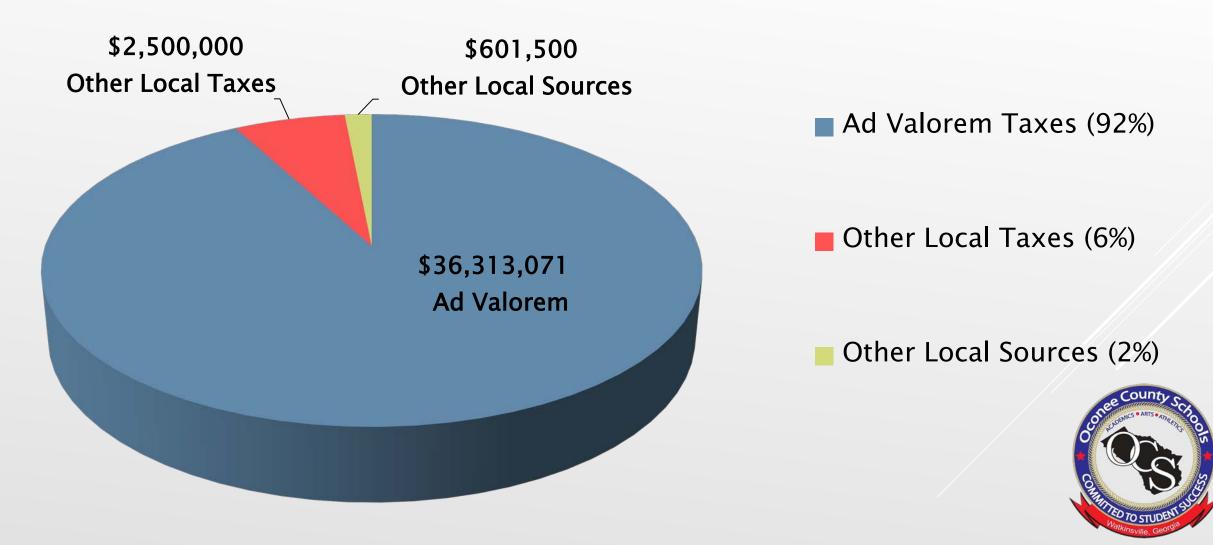
Available Funds \$103,249,895



2

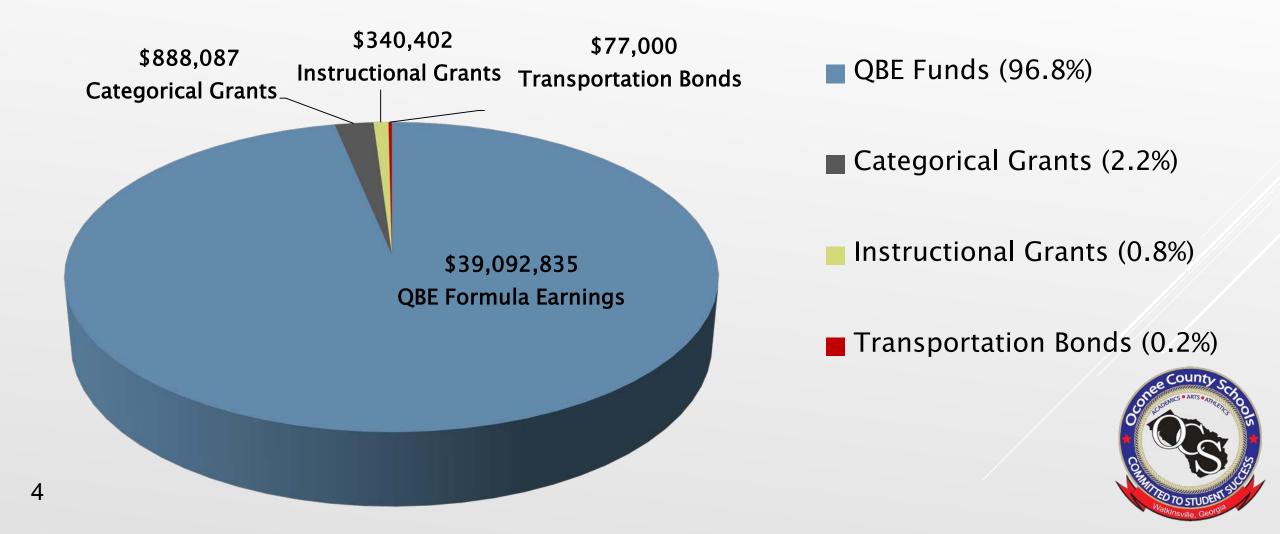
General Fund Revenue

Local Revenue \$39,414,571



General Fund Revenue

State Revenue \$40,398,324



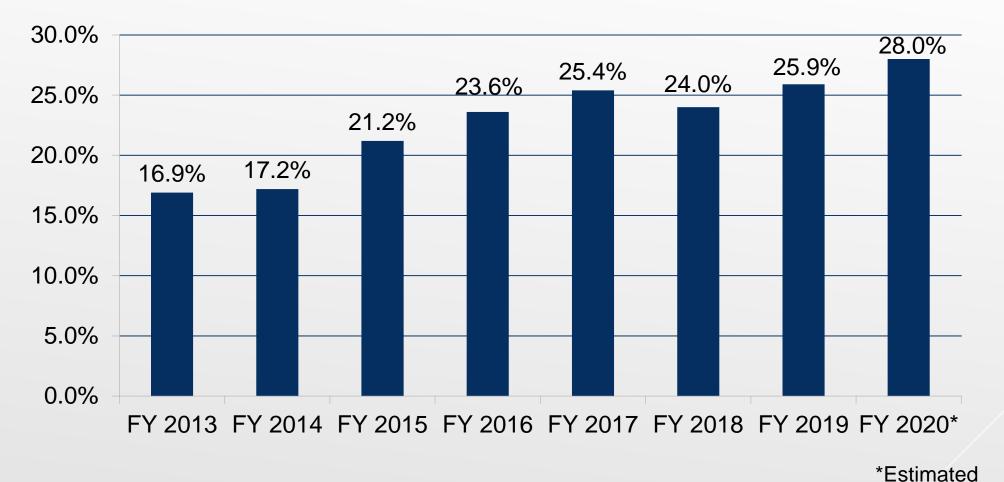
Net Tax Digest History

Net Tax Digest Value



Fund Balance History

Percentage of Expenditures



COUNTY SCIENCE

FY21 General Fund Expenditures

Total Expenditures \$83,654,545

\$7,697,003 Operations Personnel (91%) Operations (9%) \$75,957,542 Personnel

7

FY21 New Personnel

Total Cost \$1,560,000 **Special Education** 2 Teachers **Regular Education** 11 Teachers 1 Paraprofessional Instructional Support 2 Counselors Maintenance

2 Custodians



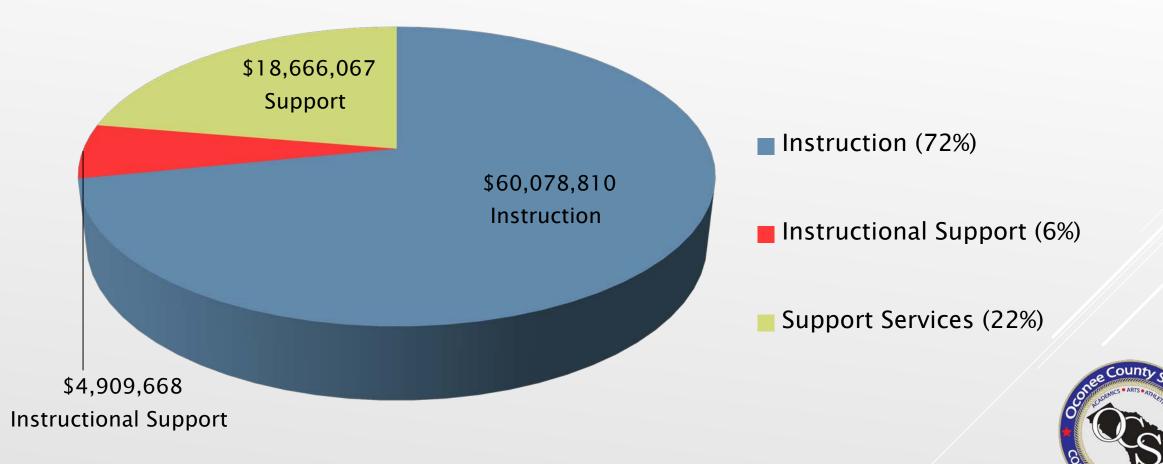
Board of Commissioners

Total Cost \$1,341,104	
Tax Collection Fee	\$ 931,104
Facility Use Costs	\$ 160,000
Civic Center HVAC Renovation	\$ 100,000
Civic Center Standard Maintenance	\$ 80,000
Roundabout Sewer Line Relocation - MBMS	\$ 40,000
Oconee Library	\$ 30,000



FY21 General Fund Expenditures

Total Expenditures \$83,654,545



FY21 General Fund Expenditures Instruction and Instructional Support

- Instruction:
- Pupil Services:
- Improvement of Instruction:
- Educational Media:
- Instruction/Inst. Support:

\$60,078,810 (71.8%) \$2,699,066 (3.2%) \$1,116,868 (1.3%) <u>\$1,093,734 (1.3%)</u> \$64,988,478 (77.6%)



FY20 vs FY21 Expenditures

- Growth Positions (18)
- Eligible Step Increases
- Civic Center HVAC
- MBMS Roundabout
- TRS Employer Rate Savings

- \$1,560,000
- \$ 825,000
- \$ 100,000
- \$ 40,000
- (\$1,050,000)



FY21 General Fund Budget

- Beginning Fund Balance
- ► Revenues
- ► Expenditures
- ► Ending Fund Balance

\$23,437,000 \$79,812,895 \$83,654,545 \$19,595,350

Proposed Millage Rate: 16.5 mills
Current Millage Rate: 16.5 mills



Future Considerations

- Student Growth
- Local Tax Digest
- ► State Funding
- Employer TRS Rates
- Employer Health Insurance Rates

