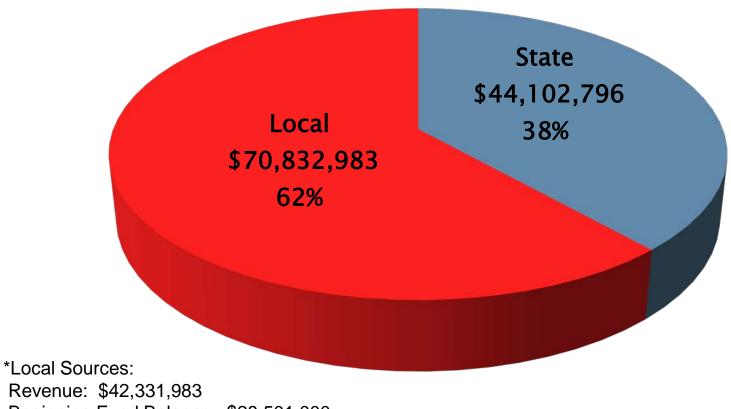


Oconee County Schools FY22 General Fund Budget

FY22 General Fund Revenue

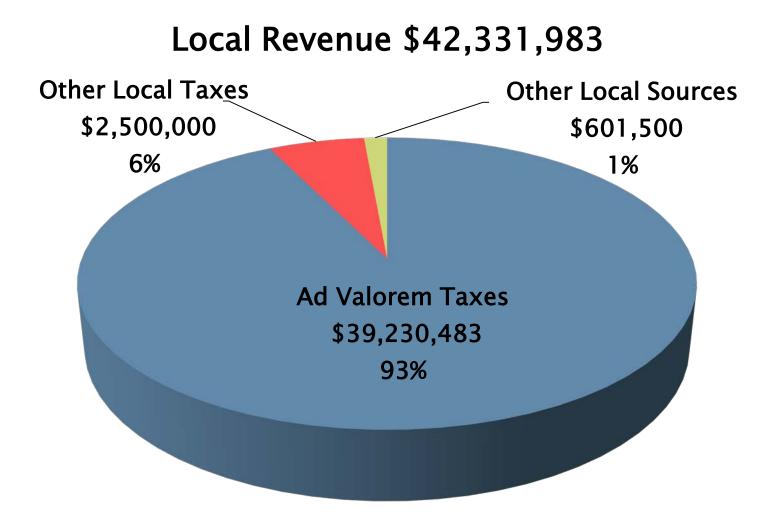
Available Funds \$114,935,779





Beginning Fund Balance: \$28,501,000

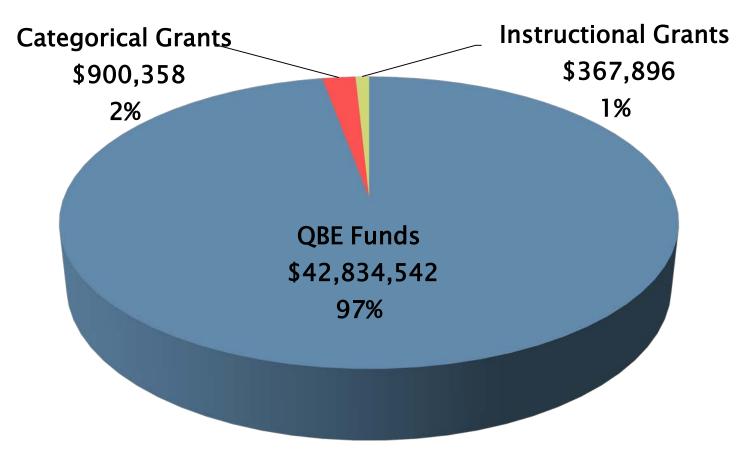
FY22 General Fund Revenue





FY22 General Fund Revenue

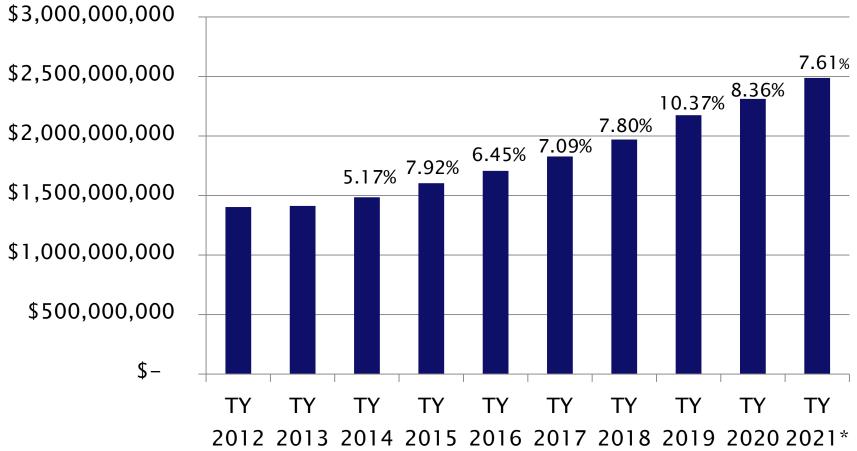






Net Tax Digest History

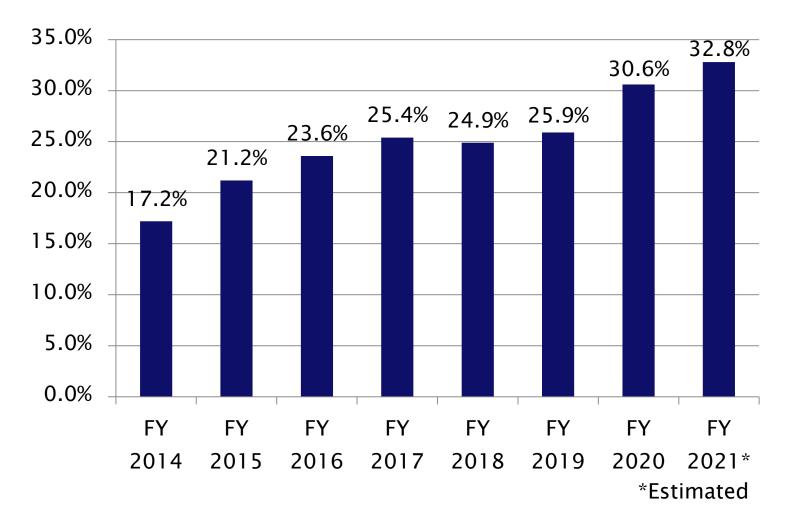
Net Tax Digest Value







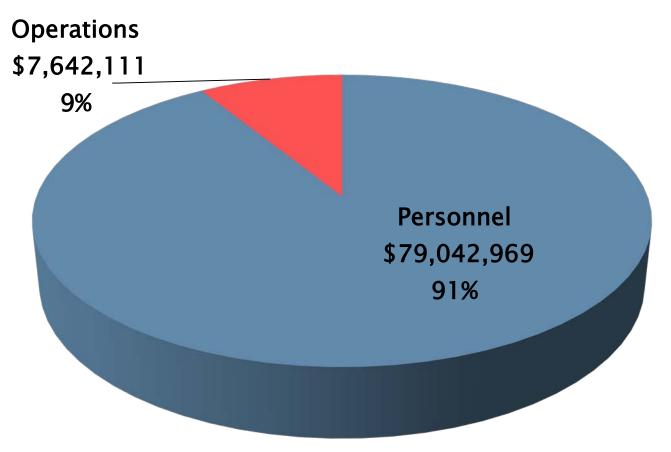
Percentage of Expenditures





FY22 General Fund Expenditures

Total Expenditures \$86,685,080





FY22 New Personnel

Total Cost \$652,000

Special Education

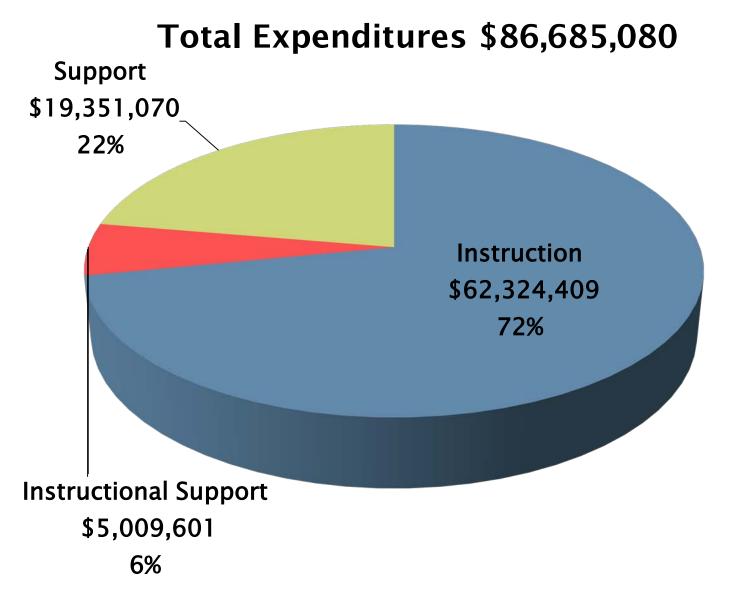
1 Teacher

Regular Education

6 Teachers



FY22 General Fund Expenditures





FY22 General Fund Expenditures Instruction and Instructional Support

- Instruction:
- Pupil Services:
- Improvement of Instruction:
- Educational Media:
- Instruction/Instructional Support:

- \$62,324,409 (71.9%)
- \$ 2,691,304 (3.1%)
- \$ 1,190,867 (1.4%)
- <u>\$ 1,127,430 (1.3%)</u>
- \$67,334,010 (77.7%)



FY21 vs FY22 Expenditures

One-Time Retention Supplement	\$1	,400,000
\$1.00 per hour Salary Improvement	\$	250,000
 Bus Drivers, Custodians, School Nutrition Staff 		
 Growth Positions (7) 	\$	652,000
 Eligible Step Increases 	\$	815,000
TRS Employer Rate	\$	450,000
► Technology	\$	288,000
► 12 Month Employees - Modified Work Days	\$	0
245 Work Davs to 240 Work Davs*		

* No change in salary for 12 month employees



FY22 General Fund Budget

- Beginning Fund Balance
- Revenues
- Expenditures
- Ending Fund Balance

- \$28,501,000
- \$86,434,779
- \$86,685,080
- \$28,250,699

Proposed Millage Rate: 16.5 mills
 Current Millage Rate: 16.5 mills



Future Considerations

- Student Growth
- Local Tax Digest
- Capital Outlay
- State Funding
- Employer TRS Rates
- Employer Health Insurance Rates

